# **ALAMEDA COUNTY**

## 2022 HOMELESS POINT-IN-TIME COUNT & SURVEY

Every two years, during the last 10 days of January, communities across the country conduct comprehensive counts of people experiencing homelessness in order to measure the prevalence of homelessness in each local community. The 2022 Alameda County EveryOne Home Point-in-Time Count was a community-wide effort conducted on February 23rd, 2022. In the weeks following the street count, a survey was administered to 1,517 unsheltered and sheltered individuals experiencing homelessness in order to profile their experience and characteristics. Population data is sourced from census count data and data expressed in percentages is sourced from the survey.

## **CENSUS POPULATION: TREND**

#### 9,747 8.022 2,612 Unsheltered 1,710 5,629 7,135 6,312 Sheltered 1,766 3,863 2017 2019





**HOMELESSNESS** 

## 2022 SHELTERED/ UNSHELTERED **POPULATION**

27% 3% **SHELTERED** UNSHELTERED n=2.612



9% < 1 YEAR

14% 1-4 YEARS

9% **5-9 YEARS** 

**68**% 10+ YEARS

## PRIMARY CAUSES OF HOMELESSNESS

LENGTH OF TIME IN ALAMEDA COUNTY



TOP 6

**27**% Dispute with

Family/Friend/ Roommate

13% Other Money Issues

**25**% Eviction/

Foreclosure

13% Substance Use

**22**% Job Loss

11%

Family/ Domestic Violence

#### WHAT MIGHT OF PREVENTED HOMELESSNESS

**TOP 4 RESPONSES\*** 

**49%** 37% Rent **Employment** 

27% **Mental Health** Assistance **Assistance** 

26% Benefits/ Income

COVID-19

**Assistance** 



**HAVE** RECEIVED A COVID-19

VACCINE

SAID COVID-19 WAS THE PRIMARY CAUSE OF THEIR **HOMELESSNESS** 

## **UNSHELTERED POPULATION BY LOCATION**



31% TENT 2,216



33% CAR/VAN 2,319



**22**% RV 1,600



13% STREET/ OUTSIDE 957



ABANDONED BUILDING 43

## SHELTERED/UNSHELTERED POPULATION BY CITY



**ALAMEDA** 84 180 Sheltered

**ALBANY** 

Unsheltered



**NEWARK** 26 Sheltered

32 Unsheltered



0 Sheltered Unsheltered

23



Sheltered

**OAKLAND** 1,718 3,337 Unsheltered



**BERKELEY** 



803 Sheltered Unsheltered



**PIEDMONT** 0 Sheltered

42 Unsheltered



**DUBLIN** 0



Sheltered Unsheltered



**PLEASANTON** 0

Sheltered Unsheltered



**EMERYVILLE** 

0

91 Sheltered Unsheltered



**SAN LEANDRO** 97 Sheltered

312 Unsheltered



**FREMONT** 160

Sheltered

866 Unsheltered

91 Sheltered

418 Unsheltered



114 Sheltered

267 Unsheltered

HAYWARD

0

489 Sheltered Unsheltered

**UNION CITY** 



**LIVERMORE** 

68 174 Sheltered Unsheltered

**TOTAL** 

2.612 Sheltered

7,135 Unsheltered



**68**% **16%** 

**DURATION OF CURRENT EPISODE OF HOMELESSNESS** 



4% 1-30 **DAYS** 

21% 1-11 **MONTHS** 

**75**% A YEAR **OR MORE** 

### **HOUSEHOLD BREAKDOWN**

#### SINGLE ADULTS



**24%** 

**76**%

Sheltered Unsheltered 8806 People in 7925 Households

**FAMILIES** 



62% Sheltered

**38%** I Unsheltered

#### UNACCOMPANIED YOUTH



**9**% Sheltered

91% Unsheltered

97 People in 97 Households

#### **SELECT POPULATIONS**

#### CHRONICALLY HOMELESSNESS



**36%** 

**64%** 

Sheltered | Unsheltered 2728 People

**VETERANS** 



22%

**78**% Sheltered Unsheltered

550 People

UNACCOMPANIED YOUTH AND YOUNG ADULTS



20% Sheltered

**80%** Unsheltered

832 People

#### **AGE AT FIRST EPISODE OF HOMELESSNESS**



13% **18%** 0-17 18-24

**18% 17%** 40-49 50-64

25-39 2% 65+

**32**%

## FIRST EPISODE OF HOMELESSNESS



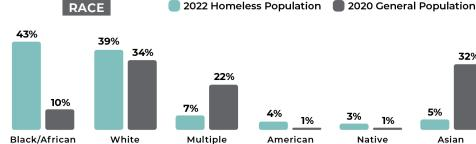
Are experiencing their first episode of homelessness



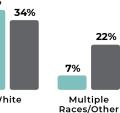


of those experiencing homelessness were homeless for one year or more

## RACE AND ETHNICITY COMPARED TO GENERAL POPULATION



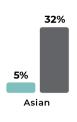




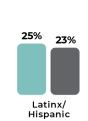




Pacific Islander







#### **GENDER**



**American** 



**37**% **FEMALE** 



## **LGBTQ+ STATUS**



9% **OF SURVEY** RESPONDENTS IDENTIFIED AS LGBTQ+

## **AGE**



6% UNDER 18 8% 18-24

86% 25+

## **HEALTH CONDITIONS\***

Current health conditions reported by survey respondents



**PSYCHIATRIC** 

OR EMOTIONAL

CONDITIONS



42% PTSD



34% CHRONIC **HEALTH** 

CONDITION



**PHYSICAL** DISABILITY



**30**% DRUG OR **ALCOHOL** ABUSE



**TRAUMATIC BRAIN INJURY** 



HIV/ AIDS RELATED **ILLNESS** 

## **DISABLING** CONDITIONS



A disabling condition is defined by HUD as a developmental disability, HIV/AIDS, or a long-term physical or mental impairment that impacts a person's ability to live independently, but could be improved with stable housing.

For more information regarding the research methodology, please see Appendix A: Methodology. Definitions can be found in Appendix B: Definitions and Abbreviations

AT LEAST ONE DISABLING CONDITION

For more information about EveryOne Home and efforts to address homelessness in Alameda County please visit www.EveryOneHome.org Source: Applied Survey Research, 2022, Alameda EveryOne Home Homeless Count & Survey, Watsonville, CA.